

1200 Rossmoor Parkway, Walnut Creek, CA

Property Highlights

- Freestanding building
- Signalized intersection
- ±36,800 cars per day
- 360° trade area
- 41 parking spaces, plus surplus land for additional parking
- Proposed rezone to CC <u>Click here to view uses</u>
- Retail and office uses planned
- Can expand up to ±6,000 RSF
- View virtual tour here

Contact us:

Ray Devlin

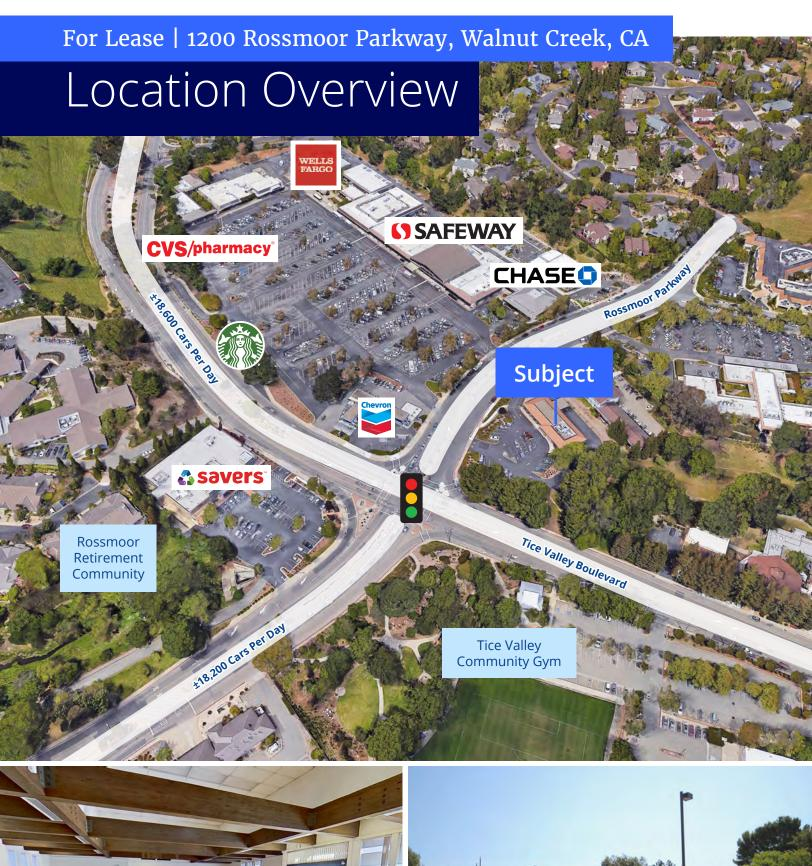
Senior Vice President +1 925 202 9175 ray.devlin@colliers.com CA Lic. 01199417

Eric Erickson, SIOR

Executive Vice President +1 925 279 5580 eric.erickson@colliers.com CA Lic. 01177336

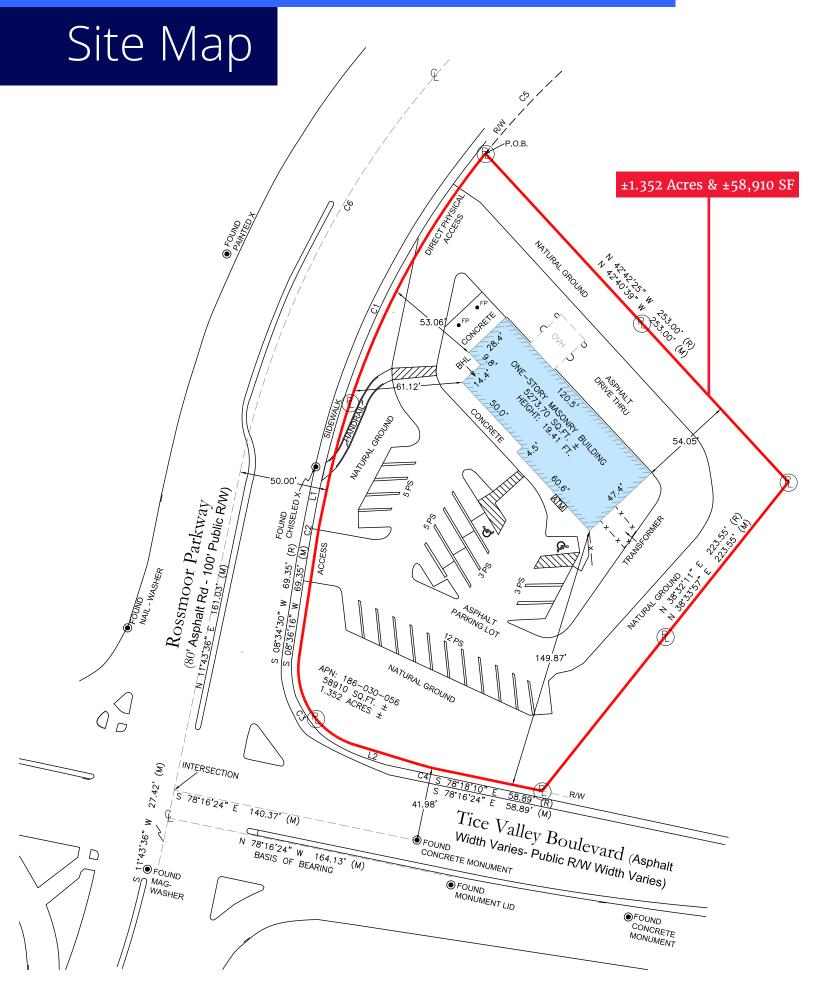
Collier

1850 Mt. Diablo Blvd., Suite 200 Walnut Creek, CA 94596 www.colliers.com





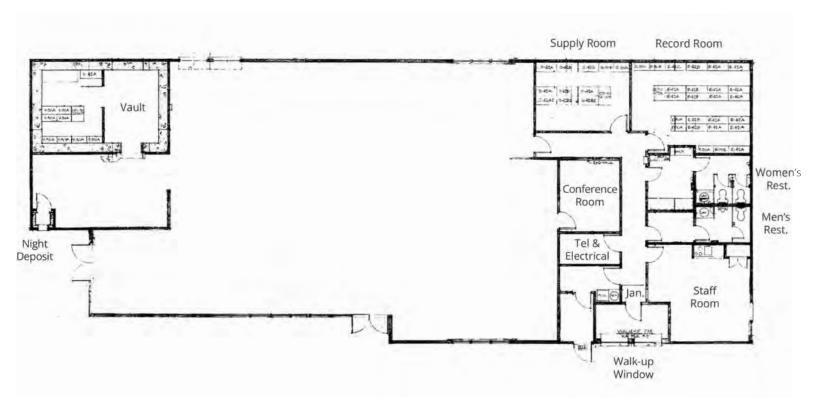




For Lease | 1200 Rossmoor Parkway, Walnut Creek, CA

Floor Plan










For Lease | 1200 Rossmoor Parkway, Walnut Creek, CA









For Lease | 1200 Rossmoor Parkway, Walnut Creek, CA

Demographics



Demographics	1 Mile	2 Miles	3 Miles
Total Population	11,101	39,144	77,061
Median HH Income	\$92,673	\$118,419	\$142,658
Median Age	66.9	50.9	47.3